Howden Business Intelligence

(Re)insurer earnings overview Half year 2024

An industry report by Howden Re

August 2024





Howden Business Intelligence explores key market movements at HY 2024 from (re)insurance earning updates. This includes analysis on risk appetite, catastrophe loss, impact to underwriting performance, reserve development and full year outlook.

- NOVA
- Bloomberg

A recording of the half year earnings review video is available on howdenre.com



Data sources include:

• Various insurance news outlets Company financial interim and updates Howden proprietary data

CLICK TO WATCH

HY 2024 overview

Shifts in risk appetite

Greater focus on international market growth and expansion with clearer actions by line of business at mid-year renewals as rate changes affect margins

Loss cost trends

Softer accident years from 2014 to 2019 have resulted in some reserve strengthening, resulting in greater prudence and adjustments in insurer loss trend estimates.

Conservative capital

Greater solvency has resulted in greater confidence, however caution still remains, not least in the nat-cat market.



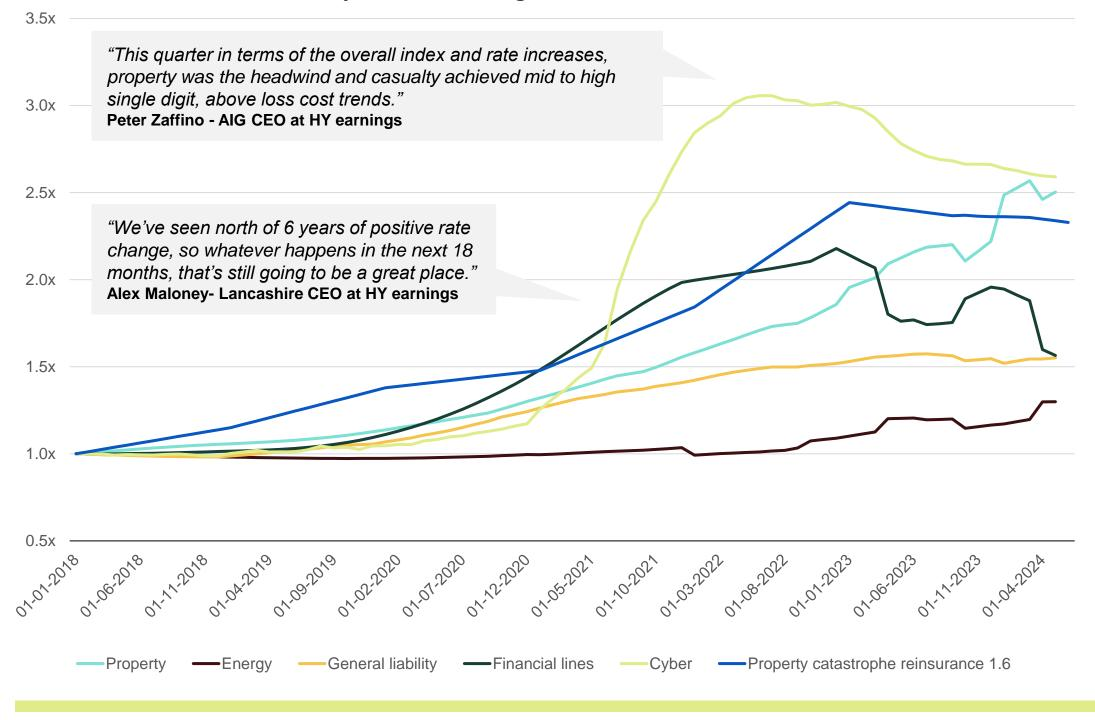
Underwriting improvement

There has been an improvement in technical earnings stemming from higher pricing and risk selection.

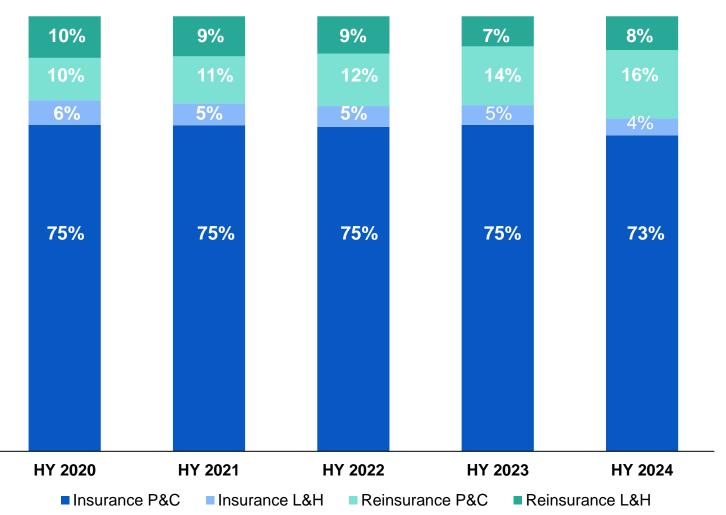
Rate increases begin to moderate as premium mix shifts

Markets are reporting rate increase moderation following 'stronger for longer' rate growth.

Risk-adjusted rate change from Q1-2018 to Q2-2024



Source(s): NOVA Note(s): Energy includes upstream, midstream, downstream and mining only Note: Data from 2022 onwards includes NPE proxies due to IFRS 17 reporting changes.

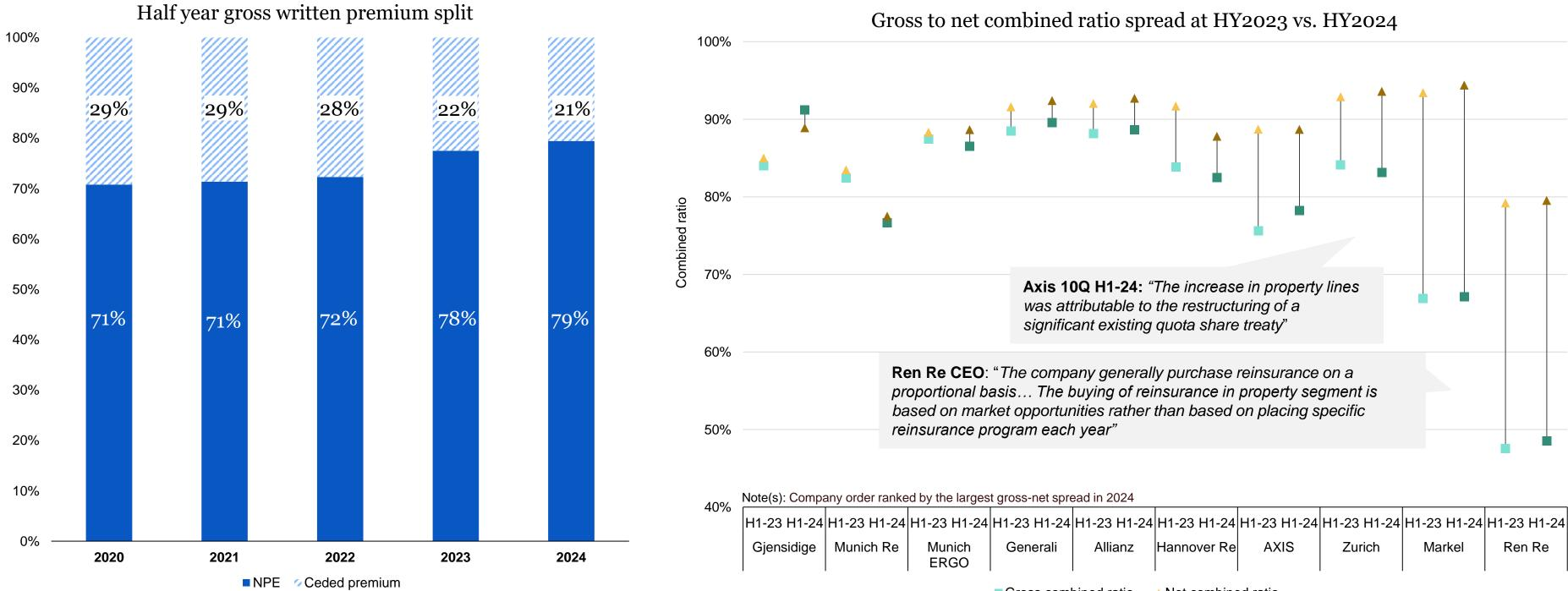


NPE movement overtime by segment

	Insurance	Reinsurance	Insurance	Reinsurance	Ceded
	P&C	P&C	L&H	L&H	premium
5-year CAGR	13.20%	28.55%	4.09%	8.36%	-3.27%

Higher retention reflects the reinsurance market landscape

Reinsurance structure could be further optimised to adapt higher frequency natural catastrophe losses





3 H1-24	H1-23 H1-24	H1-23 H1-24	H1-23 H1-24	H1-23 H1-24	H1-23 H1-24	H1-23 H1-24	H1-23 H1-24
unich RGO	Generali	Allianz	Hannover Re	AXIS	Zurich	Markel	Ren Re

Gross combined ratio ▲ Net combined ratio

P&C lines-of-business see focused, targeted growth in HY-24

Property and international see increases in HY 24, while some specialty lines reduced.

(Re)insurer **reduced** in

"Arch Re did not grow prop cat writing in mid-year renewals: CEO Grandisson. The slowdown was base on a conviction of "higher likelihood of frequency events" this year." – *Insurance Insider*



"Zurich's H1 P&C profit drops 1% to \$2.2bn. The carriers combined ratio in P&C operations rose slightly to 93.6% ." – Insurance Insider



"Casualty premiums for Everest in the insurance segment were slightly down this quarter as the company reduced writings in certain lines, classes and jurisdictions." – *Insurance Insider*

"Berkshire Hathaway pulls out of Citizens 2024-25 risk transfer program. In 223, Berkshire provided around \$1bn in capacity to the Floridian insurer ." – Insurance Insider



Axa in talks over EUR5.4bn asset management sale to focus on insurance core. Group deputy CEO Frederic de Courtois said the issue of inflation is "mostly behind us". - *Insurance Insider*

"Lancashire 'positive' on rating in most classes except upstream. The CEO said the carrier's hurricane exposure has remained static in the last few years." – *Insurance Insider*



"Hannover Re P&C grows reinsurance service result 61% to EUR 454.3m. German floods were the carriers largest H1 loss, at EUR 120m." – *Insurance Insider*

Chubb "Growth was led by Global Specialty"... "Led by energy and marine; Casualty, and Property" – *Chubb's earnings transcript*

Rokstone lands capacity from Accredited. The deal covers US and international business" – *Insurance Insider*

"Aviva looks to diversify internationally with new global service proposition. The carrier is aiming to grow its delegated authority business and launch a refreshed captives proposition ." – Insurance Insider

"QBE International business grew premiums by 12.5% over the period." – *Insurance Insider*

HOMDEN

(Re)insurer **increased** in

"Hamilton perusing 'targeted growth' in casualty quota share reinsurance: CEO. Albo cited rate increases, improved terms and conditions and line size management among cedants. ." – Insurance Insider

"Conduit Re comprehensive result surges 25% to \$98.1mn in H1. The carrier continued to **expand in property and specialty**, especially non-cat exposed business ." – *Insurance Insider*



"Tokio Marine's international business boost premiums on yen changes. Improved underwriting and investments results lifted the group's international performance ." – Insurance Insider

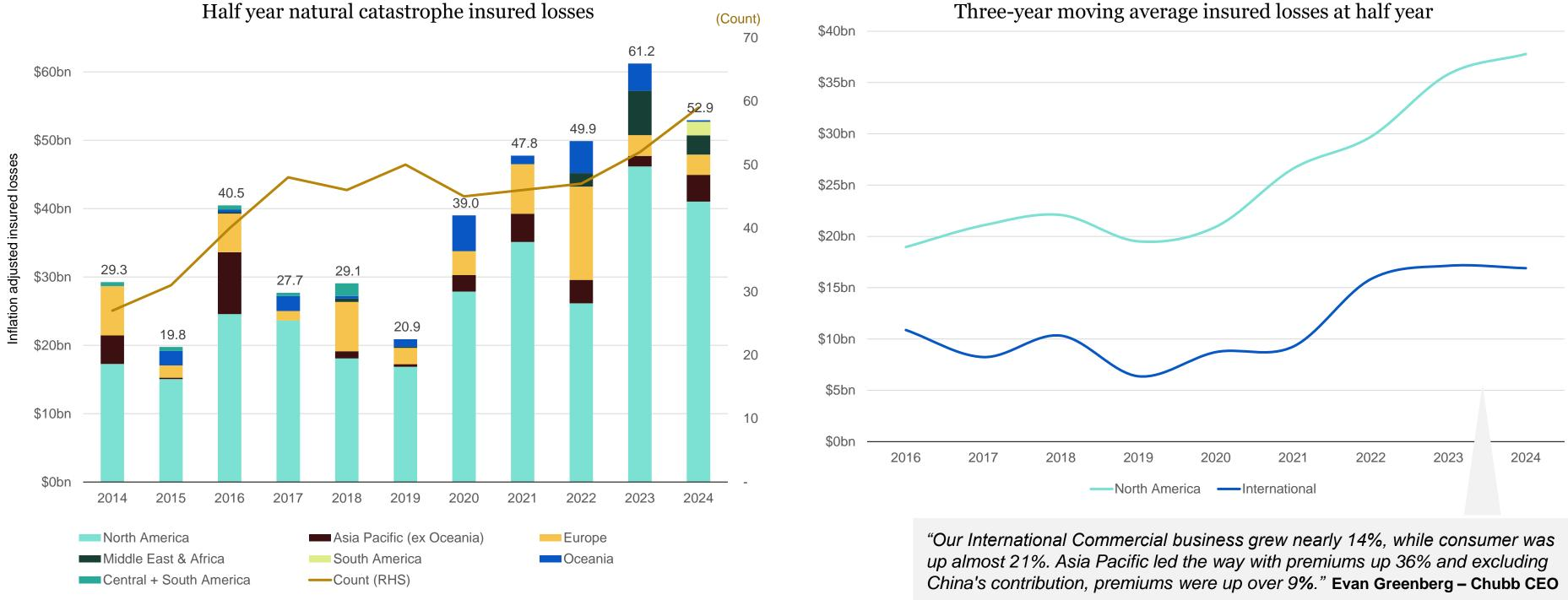


In Q2, Everest received regulatory approval for new operations in Australia, Columbia and Mexico" – *Insurance Insider*

" **Rokstone** enters **US excess casualty** with Burrows Hire. The underwriter joins from Convex." – *Insurance Insider*

Natural catastrophe losses remained elevated in the first half

Insured cat losses continued to be driven primarily by North America

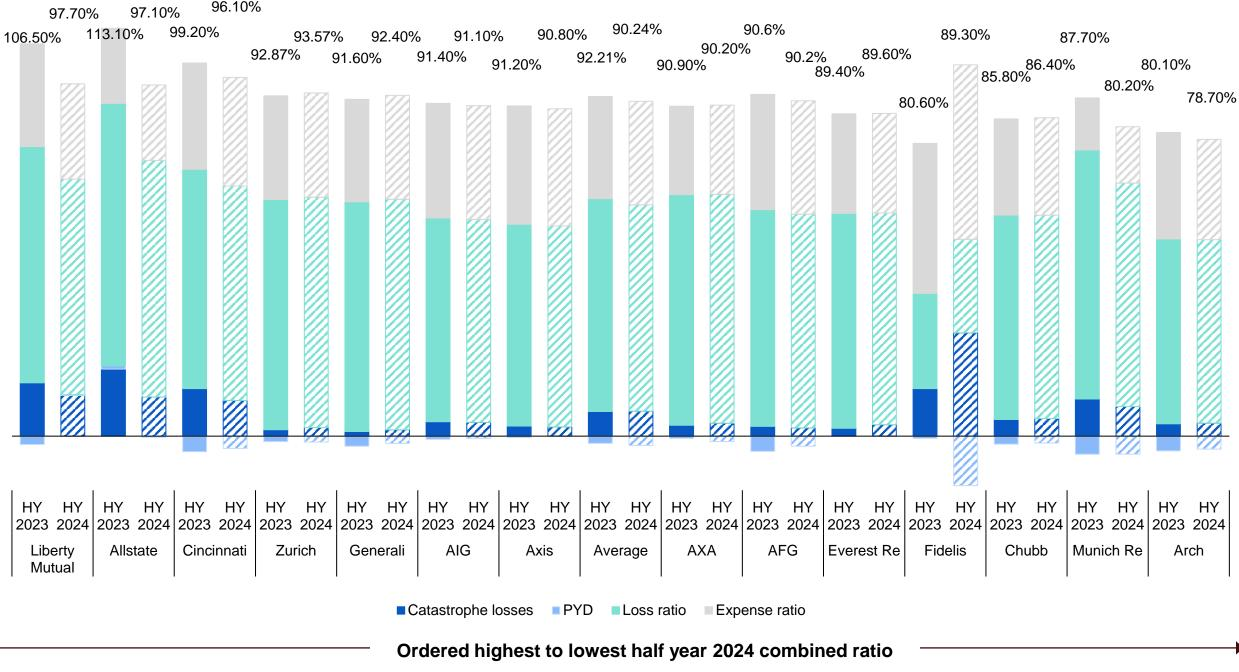


HOM

Three-year moving average insured losses at half year

Combined ratio movements driven by shift in attritional losses and reserving

(Re)insurers reported underwriting improvement driven by positive prior year development, relatively flat nat-cat losses

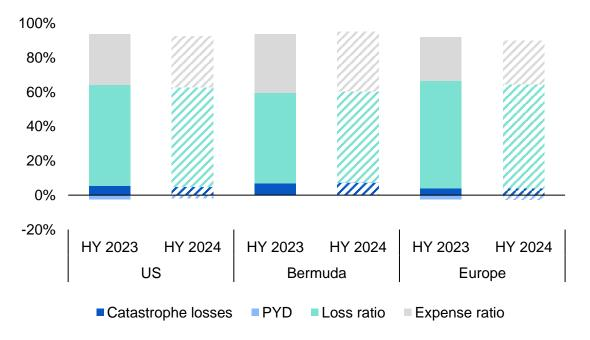


Half year combined ratio breakdown by (re)insurer



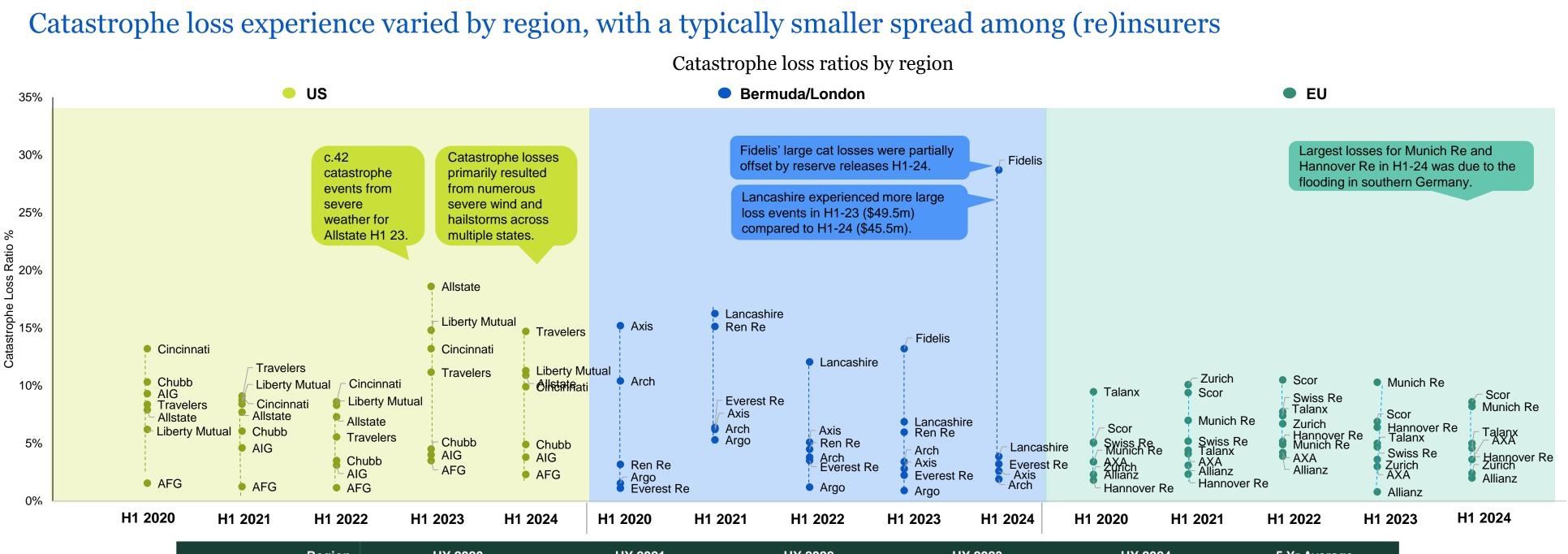
	HY 2023 average	HY 2024 average	Overall change
Catastrophe loss ratio	6.85%	6.94%	0.10%
Prior year development ratio	-2.00%	-2.95%	-0.59%
Loss ratio	59.02%	57.24%	-1.78%
Expense ratio	28.35%	28.70%	0.35%
Combined ratio	92.21%	90.24%	-1.97%

Half year combined ratio breakdown by region



HY	HY	HY	
024	2023	2024	
Re	Ar	ch	

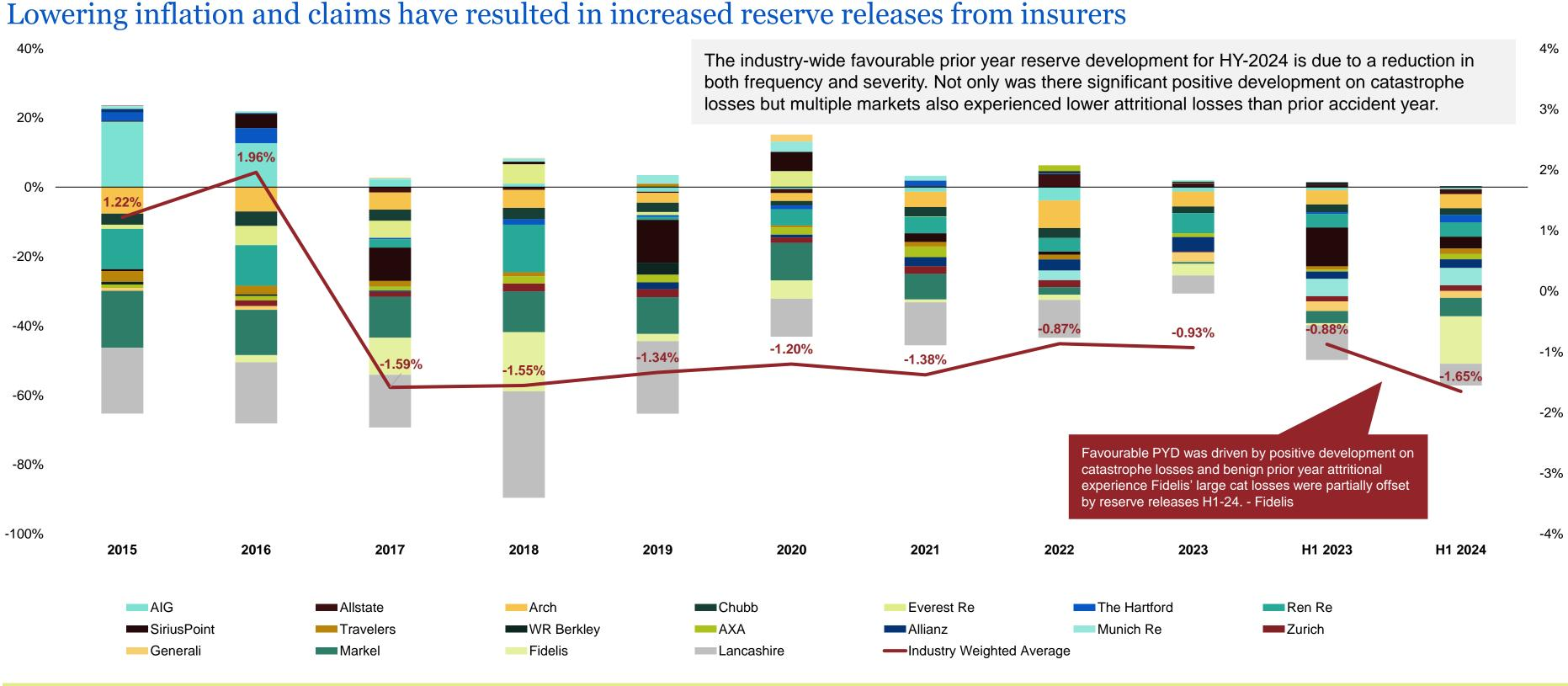
The United States experienced higher cat loss ratios in HY 24 on average



Region	HY 2020	HY 2021	HY 2022	HY 2023	HY 2024	5 Yr Average
US	8.1%	6.6%	5.4%	9.9%	8.3%	7.7%
Bermuda/London	6.3%	9.3%	5.0%	5.1%	8.1%	6.6%
EU	4.1%	5.7%	6.3%	5.1%	4.9%	5.2%



Loss trends in both catastrophe and attritional losses again led to favourable calendar-year reserve developments for most carriers

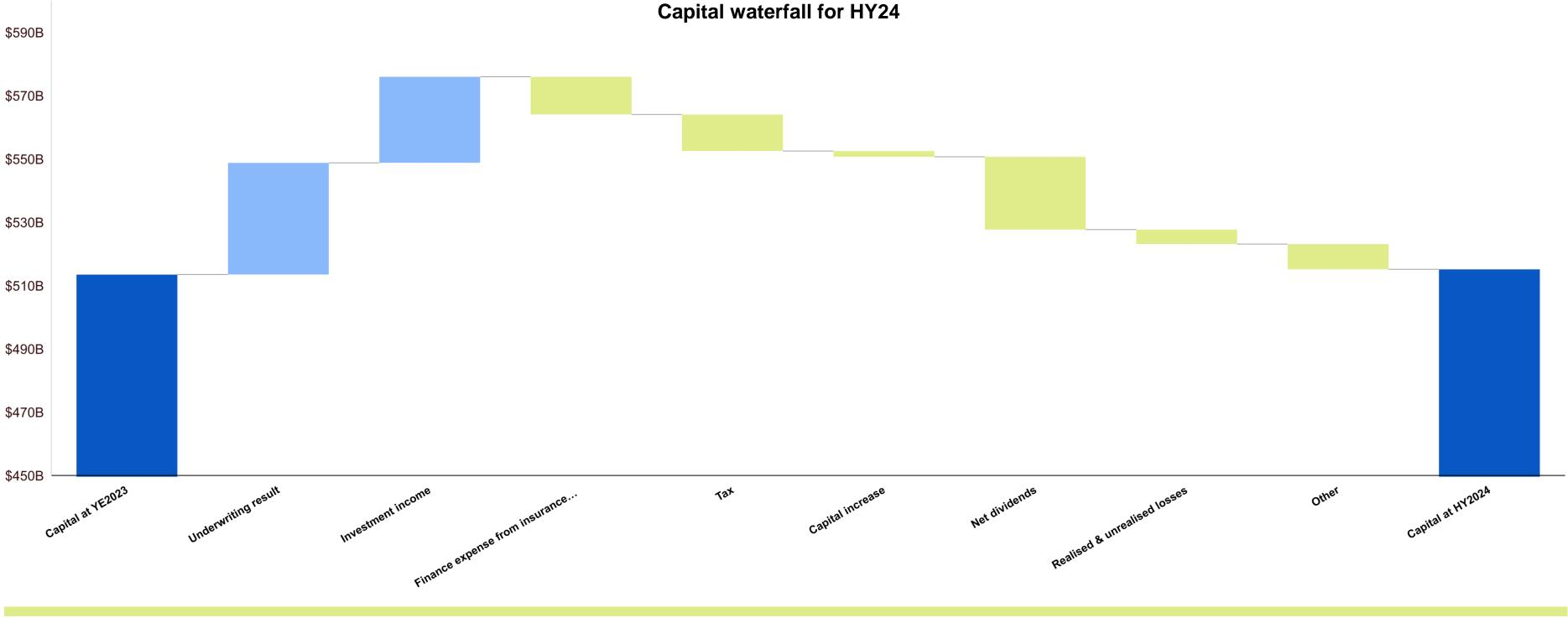


Source(s): NOVA



Composite capital was roughly flat in 2024 due mainly to dividend payouts **HOADEN**

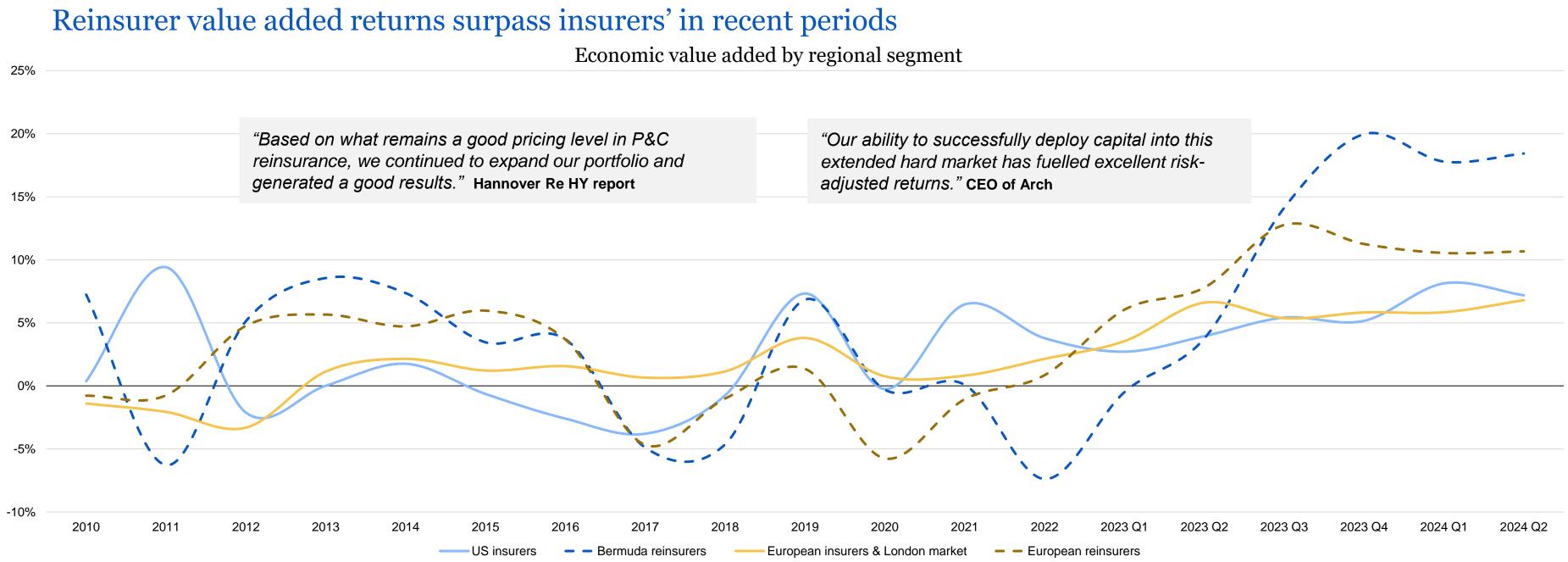
Investment and underwriting results have continued to grow through 2024 so far, however overall capital is flat.



Source(s): NOVA

Note(s): Other includes other operating income (loss) and other comprehensive income (loss). Composite includes a variation of 24 (re)insurance companies globally.

Continued momentum in economic value added (EVA), notably for reinsurers



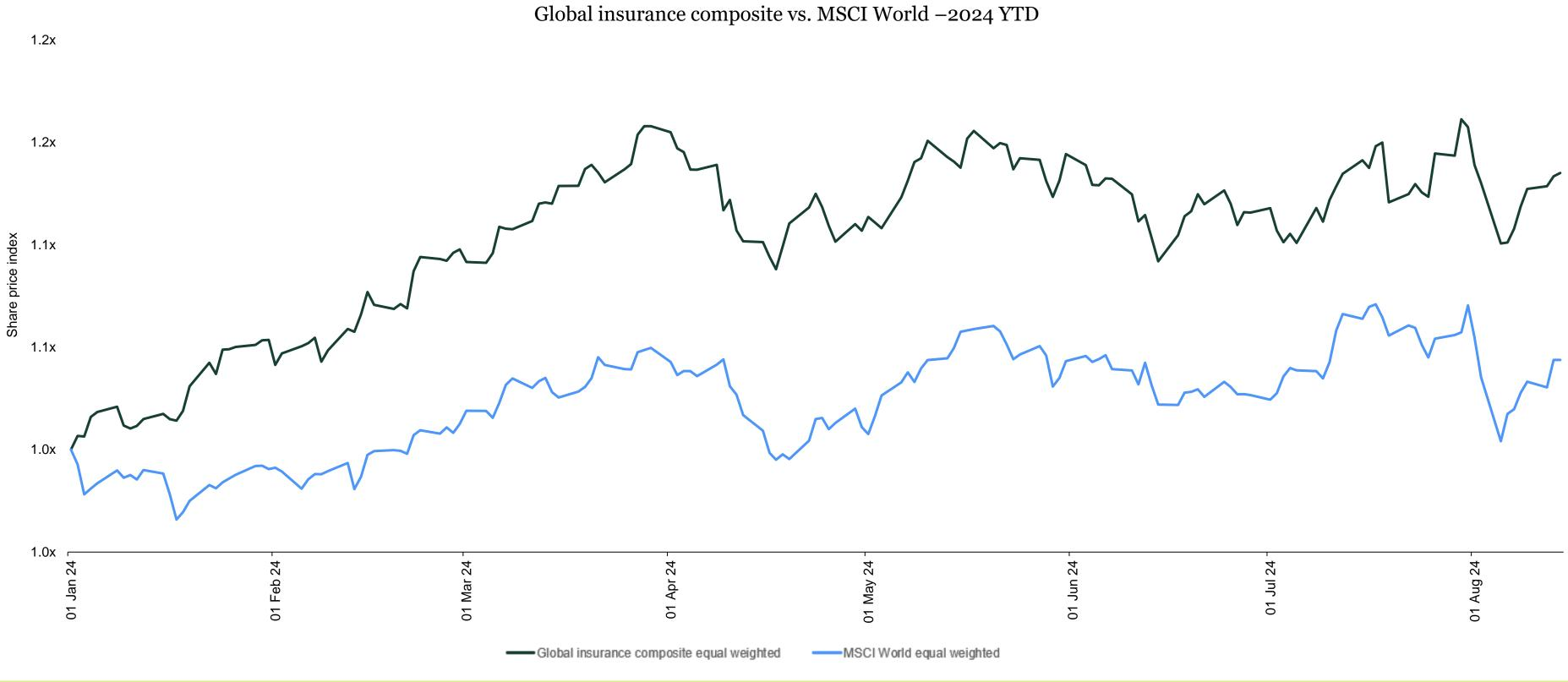
US insurers consist of: Travelers, Progressive, WR Berkley, RLI, Selective, Markel, The Hanover, Hartford, CNA, AFG, Cincinnati, Allstate, AFG, Fairfax, Hamilton, Argo, Intact.

Bermuda reinsurers consist of: Ren Re, Axis, Everest Re, Arch, Sirius Point, Conduit Re. European insurers & London Market consist of: Mapfre, Zurich, Axa, Allianz, Ageas, Beazley, Aviva, Generali, VIG, Lancashire, Hiscox. European reinsurer consist of: Swiss Re, Munich Re, Hannover Re, SCOR and Fidelis.

Source(s): Bloomberg, Howden.

Note(s): Economic value added (EVA) is calculated by Return on Equity – Weighted Average Cost of Capital using CAPM derived cost of equity, on a weighted basis.

P&C share outperformance in recent months on an equal-weighted basis



Source(s):Bloomberg, Howden Note(s): Global insurance composite includes 38 listed insurers



Our conclusion

The industry can't be too complacent; risk premia are still heightened. Vigilant risk and capital allocation remain paramount.

Summary and outlook

Sustained capital supported by underwriting diligence and diversification mix.

Continued reserving conservatism to support organic growth, loss cost trend concerns and older accident years.

Margin growth helped by substantial volume increases translating into strong profits led by focused appetites.






Return on equity on track for FY generating shareholder confidence and increased momentum despite active catastrophes.

Adding value beyond the placement

For 30 years, Howden has been transforming the reinsurance landscape, pushing boundaries to operate differently at the forefront of a constantly evolving industry. An established force for industry progress, Howden's steadfast commitment to excellence delivers a distinctly integrated service for client needs – everywhere in the world.

Howdenre.com





Howden Re One Creechurch Place, London EC3A 5AF

T: +44 (0) 20 7398 4888 E: nova@howdengroup.com

www.howdenre.com

Howden Re is a trading name of Howden Reinsurance Brokers Limited and TigerRisk Partners (UK) Limited, both part of the Howden Group Holdings. Howden Reinsurance Brokers Limited is authorised and regulated by the Financial Conduct Authority in respect of general insurance business (FRN 531097). Registered in England and Wales under company registration number 7142031. Registered Office: One Creechurch Place, London, EC3A 5AF. Calls may be monitored and recorded for quality assurance purposes.

To discuss this report in more detail, contact:

david.flandro@howdenre.com Head of Industry Analysis and Strategic Advisory Howden Re

michelle.to@howdenre.com Head of Business Intelligence Howden Re

A recording of the half year earnings overview is available on howdenre.com

CLICK TO WATCH